

# **International Statistical Report**



This is Global Lehigh.

Table of Contents	2
Letter from the OISS Director	3
Overview: International Community at Lehigh	4
How does Lehigh's OISS support internationals?	
Total International Population at Lehigh	
International Student Data	5
Total International Students	
By Academic Level ~ By Visa Type ~ By Gender Distribution	
New International Student Enrollment	
By Academic Level	
International Student Data, By Academic Level	5
Undergraduate International Students	
By Field of Study ~ By Class Year	
Graduate International Students	
By Field of Study ~ By Top Programs	
International Students: Enrollment Over 5 Years	6
Graduated Students Currently on OPT	7
International Students: Countries of Citizenship	8
Top Three Countries of Origin	<u> </u>
Top Three doubtres of origin	
International Student Enrollment, By Country	9
International Student Impact on the Lebigh Velley	10
International Student Impact on the Lehigh Valley	10
International Undergraduates: Lehigh Financial Support	
International Scholar Data	11
Total International Scholars	
By Role on Campus ~ By Field of Specialization ~ By Country of Origin	
OISS Staff	12







# Letter from the Director

October 12, 2018

Dear Colleagues,

We are pleased to share this report on the university's international student and scholar community. The Office of International Students & Scholars (OISS) serves our rapidly growing international community of students and scholars. We track, report and provide resources for an international population of over 1,500.

This report serves as a statistical resource about our international population. Lehigh's international community includes degree seeking and non-degree seeking non-immigrant visa holders and exchange students. It also includes the international scholars on campus who serve as researchers, faculty members or short-term lecturers at the university. Our international population also includes dependents of our students and scholars. This report does not include immigrants such as green card holders, asylees or refugees.

If you have any questions or concerns, please do not hesitate to contact me at sad416@lehigh.edu

Sincerely,

## Samba Dieng

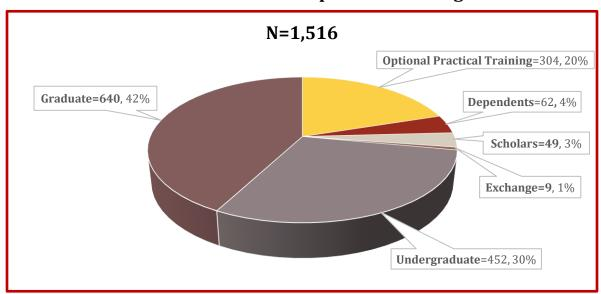
Director, International Students and Scholars Office of International Affairs Lehigh University

## Overview: International Community at Lehigh

### **How does OISS support internationals?**



### **Total International Population at Lehigh**

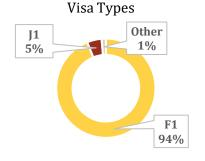


## International Student Statistics

1,092 Total Enrolled International Students

452 Undergraduate

640 Graduate

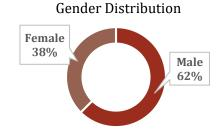


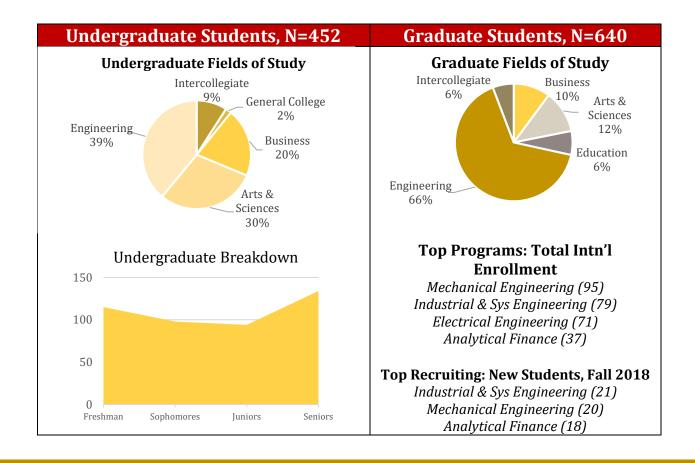
300 <u>New</u> International Students

127 Undergraduate

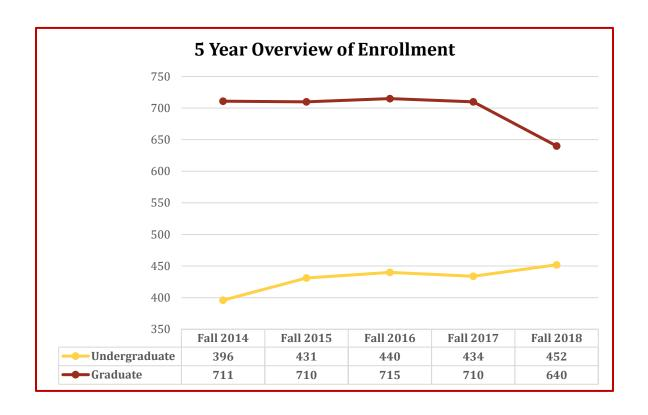
164 Graduate

**9** Exchange





# 5 Year Overview: International Enrollment



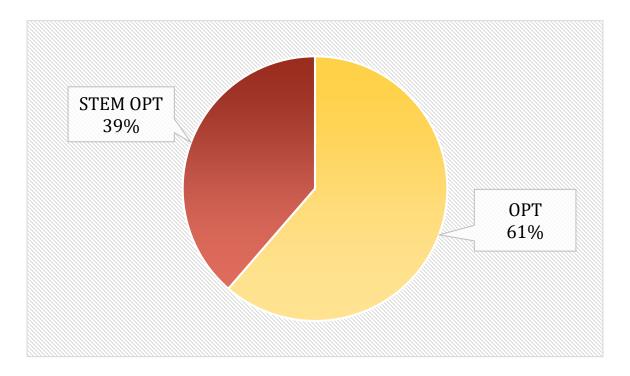


# Optional Practical Training: 0P7

**OPT**: Optional Practical Training (OPT) is a benefit for international students allowing them to work in the U.S. for one year or more in their field of study, after completion of their degree.

**STEM OPT**: Science, Technology & Engineering (STEM) degree holders may apply for a 24-month extension of OPT

# **304** students on OPT

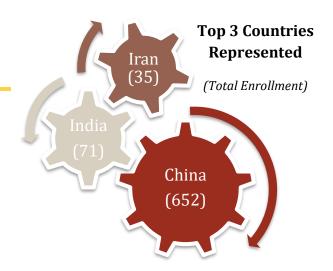


# International Student Citizenship

## 93 Countries Represented

(Total International Enrollment)





- Angola
- Botswana
- Egypt
- Ethiopia
- •Ghana
- •Kenya
- Libya
- Malawi
- Nigeria
- Rwanda
- •Sierra Leone
- •South Africa
- Tanzania
- Tunisia
- •Uganda
- Zimbabwe

- Afghanistan
- Azerbaijan
- Bangladesh
- Cambodia
- China
- Hong Kong
- India
- Indonesia
- Japan
- Kazakhstan
- Kyrgyzstan Macau
- Malaysia
- Myanmar
- Nepal
- Pakistan
- Phillipines Singapore
- South Korea
- Sri Lanka
- Taiwan
- Thailand Turkmenistan
- Vietnam

- Bahrain
- •Iran
- Iraq
- Israel
- •Iordan
- Kuwait
- Lebanon
- •Oman
- •Saudi Arabia
- Syria

- Albania
- Armenia • Bosnia
- Czech Republic
- France • Georgia
- Germany
- Greece
- Ireland
- Italy
- Macedonia
- Montenegro
- Netherlands
- Norway
- Poland
- Portugal
- Romania
- Russia
- Serbia
- Slovakia • Slovenia
- Spain
- Turkey
- Ukraine
- United Kingdom Uzbekistan

- Argentina
- Bahamas
- Barbados
- Brazil
- Canada
- Colombia
- •Costa Rica
- Guatemala
- Honduras
- •Jamaica
- Nicaragua
- Panama
- Paraguay
- Peru
- Uruguay Venezuela

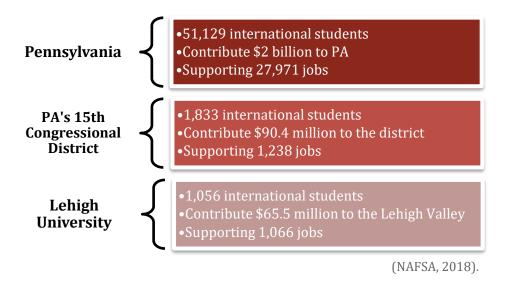
Australia

# International Student Enrollment, By Country

	UG	G	T	]	UG	G	T
Afghanistan	0	4	4	Macedonia	1	0	1
Albania	1	0	1	Malawi	1	0	1
Angola	0	1	1	Malaysia	2	1	3
Argentina	2	1	3	Montenegro	1	0	1
Armenia	0	1	1	Myanmar	1	0	1
Australia	0	1	1	Nepal	3	1	4
Azerbaijan	1	1	2	Netherlands	3	0	3
Bahamas	1	0	1	Nicaragua	1	1	2
Bahrain	0	1	1	Nigeria	1	4	5
Bangladesh	2	7	9	Norway	0	1	1
Barbados	1	0	1	Oman	1	0	1
Bosnia	0	2	2	Pakistan	4	6	10
Botswana	0	1	1	Panama	1	1	2
Brazil	5	2	7	Paraguay	0	1	1
Cambodia	1	1	2	Peru	2	1	3
Canada	5	7	12	Philippines	1	0	1
China	277	375	652	Poland	0	1	1
Colombia	2	2	4	Portugal	1	0	1
Costa Rica	2	0	2	Romania	1	0	1
Czech Republic	0	1	1	Russia	1	3	4
Egypt	1	5	6	Rwanda	2	1	3
Ethiopia	2	0	2	Saudi Arabia	4	18	22
France	2	1	3	Serbia	0	10	1
Georgia	2	1	3	Sierra Leone	1	0	1
Germany	1	1	2	Singapore	3	0	3
Ghana	2	1	3	Slovakia	0	1	1
Greece	3	4	7	Slovenia	2	0	1
Guatemala	8	1	9	South Africa	0	1	1
Honduras	1	0	1	South Korea	17	12	29
Hong Kong	3	1	4	Spain	4	2	6
India	9	62	71	Sri Lanka	0	3	3
Indonesia	0	3	3	Syria	1	0	1
Iran	0	35	35	Taiwan	4	7	11
Iraq	0	9	9	Tanzania	1	1	2
Ireland	0	1	1	Thailand	10	2	12
Israel	1	0	1	Tunisia	0	1	1
Italy	2	0	2	Turkey	3	21	24
Jamaica	0	2	2	Turkmenistan	0	1	1
Japan	0	1	1	Uganda	2	0	2
Jordan	3	1	4	Ukraine	1	0	1
Kazakhstan	2	1	3	United Kingdom	1	1	2
Kenya	3	2	5	Uruguay	0	1	1
Kuwait	0	1	1	Uzbekistan	0	1	1
Kyrgyzstan	1	0	1	Venezuela	1	0	1
Lebanon	1	0	1	Vietnam	17	2	19
Libya	0	1	1	Zimbabwe	4	0	4
Macau	1	0	1		L	ı	ı

# International Student Impact on the Lehigh Valley

International students contribute to the **local and state economy**, supporting thousands of U.S. jobs yearly.



95: The number of undergraduate international students receiving partial or full financial assistance from Lehigh.



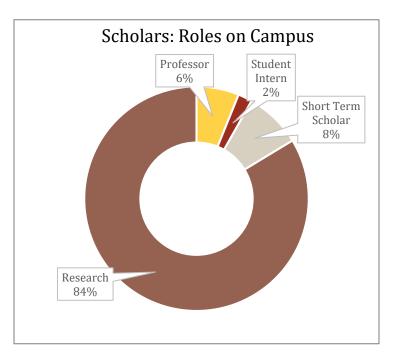




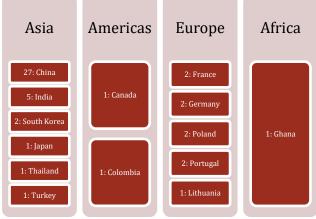
## International Scholar Statistics

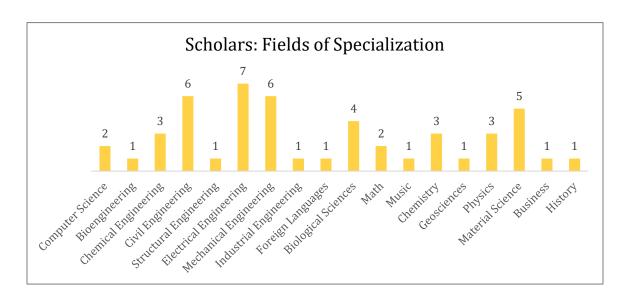
### Lehigh currently has 49 active scholars.

Our scholars include visiting researchers, professors and student interns.



Scholars: By Country of Origin





### **OUR STAFF**



Samba Dieng, Director



Clara Buie, Assistant Director



Olga Scarpero, Assistant Director



Ying Lu, Graduate Assistant



Jeanne Ma, Associate Director



Bonnie Beidleman, Coordinator



Sophie Goodfellow, Advisor



Angel Oi Yee, Graduate Assistant